

### **Foreword**

With the government's commitment to end the UK's contribution to greenhouse gas emissions by 2050, the role of electricity in helping to facilitate net zero is becoming increasingly important. As our customers shift to electrify their heating and transport needs, our network needs to be smarter and more flexible than ever.

At National Grid Electricity Distribution (NGED) we have a strong track record of delivering best in class service and, as we continue to take a more and more active role in managing the electricity distribution system, we will continue to develop our business and remain at the forefront of Distribution Systems Operations (DSO).

Over the last few years we have opened up a plethora of opportunities for distributed energy resources to help support our network. As we continue to expand these opportunities we will ensure we are able to access the maximum value reinforcement deferral using flexibility is able to provide for our network by utilising ceiling prices for new flexibility contracts.

Developing successful markets also requires confidence in those opportunities continuing in the future and transparency in the process and outcomes of our decision making. This Distribution Network Options Assessment (DNOA) publication outlines our methodology for assessing the use of flexibility to defer conventional reinforcement and how we ensure every investment decision provides optimal value for stakeholders and customers.

As part of our RIIO-ED2 Business Plan we have committed to adopting a 'flexibility first' approach to maximise utilisation of the network. The DNOA process will provide transparency in our approach to meeting this commitment and ensure the optimal investment pathway is taken for all load related expenditure. minimising costs and maximising efficiency.

By providing more information to the growing distribution flexibility market about current and future network requirements across our region, we can help flexibility providers identify relevant opportunities to support the distribution network and bring forward investment in green technologies.

Future developments in the DNOA process are also outlined in this document, including expanding our use of flexibility into the low voltage network. This will increase opportunities for flexibility service providers and further incentivise the uptake of LCTs and other green technologies.

The decisions made within this DNOA will show how we are optimising our investment to deliver secure, sustainable and affordable electricity to meet the evolving needs of the areas we serve.


We welcome any feedback that will help us to push the DNOA even further to drive value and benefit for our customers.

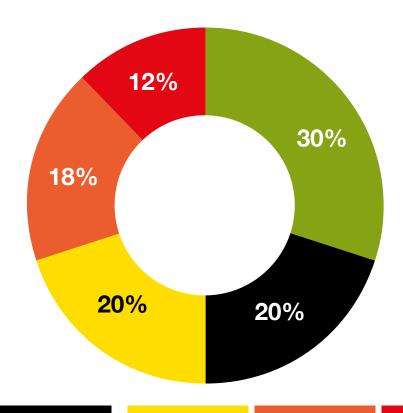


This DNOA report outlines the decisions made using the Common Evaluation Methodology (CEM) Cost Benefit Analysis (CBA) tool on when to defer conventional reinforcement using flexibility services. This analysis was carried out for constraints on the distribution network across NGED's four licence areas to ensure the optimal investment pathway is taken forward based on technical network data, load forecasts and financial inputs.

Below is a summary of the investment decisions reached across the four licence areas. 121 unique schemes were assessed; 42 in the East Midlands, 18 in the West Midlands, 19 in South Wales and 42 in the South West.

This DNOA assesses potential reinforcement schemes with a combined cost of over £398 million.







Flexibility
indicates a
decision to
procure flexibility
or to maintain
the flexibility
contracts currently
in place to defer
reinforcements.



Reinforce indicates a decision to pursue traditional network reinforcement ahead of need without utilising flexibility.



Reinforce with flexibility is when reinforcement is set to begin immediately (or is already underway), but flexibility is required to deal with the constraint in the interim.



Signposting signals a decision to inform potential providers of future flexibility requirements whilst the need requirement is monitored



Remove signals a decision to remove the scheme from consideration in future DNOAs. All schemes will be re-assessed in future DNOAs until there is no option value left to realise.

This report explains the methodology and data sources for the investment decisions on our network, including how the DNOA fits into the wider load related expenditure planning process. A summary of the investment decisions made is also provided below, with more in-depth information for individual schemes available on NGED's website and on the Connected Data Portal.

Reinforcement and flexibility both have important parts to play in the efficient and economic development of the distribution system. This DNOA has both forwards and backwards looking elements when considering flexibility. The flexibility start years are based on the first year of network requirements under each of the DFES scenarios.

**Table 1** Summary of investment decisions for NGED-wide schemes

| Scheme               | Constraint   | Proposed<br>scheme<br>closure | Best View<br>Flexibility<br>Start Year | DFES<br>Scenarios<br>Flexibility<br>Start Year | DNOA Decision |
|----------------------|--|-------------------------------|--|--|---------------|
| Asset replacement    | Various condition based issues on NGED assets across all four licence areas.           | -                             | -                                      | -  | Reinforce     |
| Fault level          | Various fault level constraints on substations across NGED's four licence areas.       | -                             | -                                      | -  | Reinforce     |
| Physical restriction | Various physical restriction and switchgear extension reinforcement projects required. | -                             | -                                      | -  | Reinforce     |
| Generation           | Various generation driven constraints across NGED's four licence areas.                | -                             | -                                      | -  | Reinforce     |
| Protection           | Various protection equipment reinforcement projects required.                          | -                             | -                                      | -  | Reinforce     |
| Green recovery       | Various reinforcement projects funded as part of the Green Recovery initiative.        | -                             | -                                      | -  | Reinforce     |

**Table 2** Summary of investment decisions in the East Midlands

| Scheme               | Constraint  | Proposed<br>scheme<br>closure | Best View<br>Flexibility<br>Start Year | DFES<br>Scenarios<br>Flexibility<br>Start Year | DNOA Decision |
|----------------------|---|-------------------------------|--|--|---------------|
| Ashby                | The Gresley - Moira 33 kV circuits are close to their firm capacity.  | 2027+                         | 2027                                   | 2025 - 2027+                                   | Signposting   |
| Hawton BSP           | Hawton BSP is close to its firm capacity for an N-1 outage on one of its GTs.   | 2027+                         | 2027+                                  | 2026 - 2027+                                   | Signposting   |
| Northampton East BSP | Northampton East BSP is close to its firm capacity for an N-1 outage on one of its GTs.   | 2027+                         | 2027                                   | 2026 - 2027+                                   | Signposting   |
| Northampton West BSP | Northampton West BSP is close to its firm capacity for an N-1 outage on one of its GTs.   | 2027+                         | 2027                                   | 2027+  | Signposting   |
| Moira                | Moira 33/11 kV primary is close to its firm capacity for an N-1 outage on one of its transformers.  | 2027+                         | 2027                                   | 2026 - 2027+                                   | Signposting   |
| Apollo - Tamworth    | Apollo 33/11 kV primary has limited capacity for an N-1 fault outage.   | 2025                          | 2023                                   | 2023   | Flexibility   |
| Chesterfield Main    | The Chesterfield - Grassmoor 33 kV circuits have limited capacity for an N-1 circuit outage.  | 2026                          | 2023                                   | 2023   | Flexibility   |
| Grassmoor            | Grassmoor 33/11 kV primary has limited capacity for an N-1 outage on one of the transformers.   | -                             | 2023                                   | 2023   | Flexibility   |
| Hinckley             | Hinckley 132/11 kV primary is out of N-1 firm capacity due to a new connection.   | 2025                          | 2023                                   | 2023   | Flexibility   |
| Union Street - Rugby | The 33/11 kV transformers at Union Street primary are close to their firm capacities for an N-1 fault.                                    | 2027+                         | 2023                                   | 2023   | Flexibility   |
| Woodbeck             | Capacity at Woodbeck primary is limited by the 11 kV backfeeds.   | -                             | 2023                                   | 2023   | Flexibility   |
| Chesterfield GSP     | N-2 SGT capacity at Chesterfield GSP.   | 2026                          | 2023                                   | 2023   | Flexibility   |
| Loughborough         | Constraint on the circuits from Ratcliffe GSP to the Loughborough tee during the transfer of Coalville and Hinckley 11 kV into Ratcliffe. | -                             | 2023                                   | 2023   | Flexibility   |

**Table 2** Summary of investment decisions in the East Midlands

| Scheme                  | Constraint   | Proposed<br>scheme<br>closure | Best View<br>Flexibility<br>Start Year | DFES<br>Scenarios<br>Flexibility<br>Start Year | DNOA Decision              |
|-------------------------|--|-------------------------------|--|--|----------------------------|
| Ilkeston                | Ilkeston 33/11 kV primary has limited capacity for an N-1 outage on one of the transformers.           | -                             | 2023                                   | 2023   | Flexibility                |
| Grendon - Corby 132 kV  | 132 kV circuits from Grendon to Corby constrained under N-2 conditions for both demand and generation. | 2026                          | 2023                                   | 2023   | Flexibility                |
| Toton                   | N-1 condition for the loss of a transformer at Toton primary.  | -                             | 2023                                   | 2023   | Flexibility                |
| Tuxford                 | N-1 condition for the loss of the transformer at Tuxford primary.                                      | -                             | 2023                                   | 2023   | Flexibility                |
| Staythorpe GSP          | For an N-1 condition for the loss of an SGT the other SGT carries the full group demand.               | -                             | 2023                                   | 2023   | Flexibility                |
| Atherstone              | N-1 condition for the loss of the transformer at Atherstone primary.                                   | -                             | 2023                                   | 2023   | Flexibility                |
| Sharnbrook              | Capacity at Sharnbrook primary is limited by the 11 kV backfeeds.                                      | 2025                          | 2023                                   | 2023   | Reinforce with Flexibility |
| Clowne                  | Capacity at Clowne primary is limited by the 11 kV backfeeds.  | 2023                          | 2023                                   | 2023   | Reinforce with Flexibility |
| Coalville               | FCO condition for a fault on one of the GTs at Coalville BSP could overload the remaining transformer. | 2023                          | 2023                                   | 2023   | Reinforce with Flexibility |
| Lincoln - Anderson Lane | Demand on the Lincoln - Anderson Lane T1 circuit under FCO is over the rating of the circuit.          | 2023                          | 2023                                   | 2023   | Reinforce with Flexibility |
| Berkswell SGT           | N-2 SGT capacity at Berkswell GSP.   | 2024                          | 2023                                   | 2023   | Reinforce with Flexibility |
| Mackworth               | Voltage limiting firm capacity of Mackworth primary due to lack of automatic on-load tap changers.     | 2023                          | 2023                                   | 2023   | Reinforce with Flexibility |

**Table 2** Summary of investment decisions in the East Midlands

| Scheme                                 | Constraint   | Proposed<br>scheme<br>closure | Best View<br>Flexibility<br>Start Year | DFES<br>Scenarios<br>Flexibility<br>Start Year | DNOA Decision              |
|--|--|-------------------------------|--|--|----------------------------|
| Manton                                 | Manton 33/11 kV primary has limited capacity for an N-1 outage on one of the transformers.   | 2023                          | 2023                                   | 2023   | Reinforce with Flexibility |
| New Dove Valley                        | Additional load cannot be accommodated at Hatton primary.  | 2025                          | 2023                                   | 2023   | Reinforce with Flexibility |
| Winster                                | Winster BSP is close to its firm capacity, and the GTs are also in poor condition.   | 2024                          | -                                      | -  | Reinforce                  |
| South Holland - Long Sutton - Holbeach | Low voltage constraint on the 33 kV network around Holbeach and Long Sutton primaries.   | 2025                          | -                                      | -  | Reinforce                  |
| Willington - Derby South -<br>Spondon  | For various outage conditions the 132 kV circuits from Derby South BSP to Spondon BSP are constrained.   | 2026                          | -                                      | -  | Reinforce                  |
| Northampton group                      | The Northampton group (Northampton, Northampton East and Northampton West BSPs) is approaching class of supply E at which point more onerous N-2 restoration requirements under P2/7 will apply. | 2028                          | -                                      | -  | Reinforce                  |
| Clipstone BSP                          | Complexity of 33 kV circuits fed from Clipstone BSP.   | 2025                          | -                                      | -  | Reinforce                  |
| Hockley Farm Road                      | Short section of 33 kV cable feeding Hockley Farm Road primary is constrained for an N-1 conditon.   | 2024                          | -                                      | -  | Reinforce                  |
| Staythorpe C                           | Two spans of 132 kV overhead line between Staythorpe C and tower AD1C are constrained.   | 2024                          | -                                      | -  | Reinforce                  |
| Wigston                                | Wigston BSP group demand is close to requiring N-2 restoration under P2/7.   | -                             | -                                      | -  | Remove                     |
| Bradwell Abbey - Newport               | Loss of the BA - NP/Hanslope Park circuit results in the Newport Pagnell demand and half the Fox Milne demand being supplied by the other 33 kV circuit.   | -                             | -                                      | -  | Remove                     |

**Table 2** Summary of investment decisions in the East Midlands

| Scheme             | Constraint  | Proposed<br>scheme<br>closure | Best View<br>Flexibility<br>Start Year | DFES<br>Scenarios<br>Flexibility<br>Start Year | DNOA Decision |
|--------------------|---|-------------------------------|--|--|---------------|
| Milton Keynes East | Stony Stratford, Bletchley and Bradwell Abbey BSPs are near their firm capacities.                  |                               | -                                      |  | Remove        |
| Alfreton           | Meadow Lane 33/11 kV primary is limited by N-1 firm capacity.                                       | -                             | -                                      | -  | Remove        |
| Nailstone          | The 33/11 kV transformers at Nailstone primary are close to their firm capacities for an N-1 fault. | -                             | -                                      | -  | Remove        |
| Tamworth Main      | The 33/11 kV transformers at Tamworth primary are close to their firm capacities for an N-1 fault.  | -                             | -                                      | -  | Remove        |
| Weedon             | Capacity at Weedon primary is limited by the 11 kV backfeeds.                                       | -                             | -                                      | -  | Remove        |
| Hawton             | Generation related constraint on the Hawton tee – Hawton 132 kV circuits.                           | -                             | -                                      | -  | Remove        |

**Table 3** Summary of investment decisions in the West Midlands

| Scheme                  | Constraint  | Proposed<br>scheme<br>closure | Best View<br>Flexibility<br>Start Year | DFES<br>Scenarios<br>Flexibility<br>Start Year | DNOA Decision              |
|-------------------------|---|-------------------------------|--|--|----------------------------|
| Eccleshall              | Capacity at Eccleshall primary is limited by the 11 kV backfeeds.   | 2027+                         | 2027+                                  | 2027+  | Signposting                |
| Forsbrook - Simplex     | Outage on the higher rated of the two incoming circuits to Simplex primary.   | 2027+                         | 2026                                   | 2024 - 2027                                    | Signposting                |
| Stockton                | Capacity at Stockton primary is limited by the 11 kV backfeeds.   | 2027+                         | 2027+                                  | 2027+  | Signposting                |
| Hill Chorlton           | Capacity at Hill Chorlton primary is limited by the 11 kV backfeeds.  | 2027+                         | 2026                                   | 2024 - 2026                                    | Signposting                |
| Cowhorn                 | Low voltage constraint at Cowhorn primary for an outage on one of the incoming 33 kV circuits.                        | 2027+                         | 2027                                   | 2024 - 2027+                                   | Signposting                |
| Knighton                | Capacity at Knighton primary is limited by the 11 kV backfeeds.   | -                             | 2023                                   | 2023   | Flexibility                |
| Shrewsbury GSP          | Arranged outage of Shrewsbury SGT followed by a fault outage on a 132 kV circuit between Ironbridge and Ketley.       | -                             | 2023                                   | 2023   | Flexibility                |
| Hereford - Ledbury Ring | Voltage issue for an outage on one of the infeeds to the Hereford 66 kV ring.   | 2024                          | 2023                                   | 2023   | Reinforce with Flexibility |
| Brimscombe              | Voltage issues for an outage on one of the Ryeford circuits and Dudbridge primary is also reaching its firm capacity. | 2023                          | 2023                                   | 2023   | Reinforce with Flexibility |
| Feckenham South         | Voltage issue for an outage on one of the circuits in the Feckenham South 66 kV network.                              | 2023                          | 2023                                   | 2023   | Reinforce with Flexibility |
| Hereford BSP            | Hereford BSP has limited capacity for an N-1 outage on one of its 132/66 kV transformers.                             | 2023                          | 2023                                   | 2023   | Reinforce with Flexibility |

**Table 3** Summary of investment decisions in the West Midlands

| Scheme                      | Constraint   | Proposed<br>scheme<br>closure | Best View<br>Flexibility<br>Start Year | DFES<br>Scenarios<br>Flexibility<br>Start Year | DNOA Decision |
|-----------------------------|--|-------------------------------|--|--|---------------|
| Barlaston/Meaford BSP       | Both N-1 and N-2 constraints at Meaford BSP.   | 2025                          | -                                      | -  | Reinforce     |
| Chipping Sodbury            | Both N-1 and N-2 constraints at Chipping Sodbury BSP.  | 2027                          | -                                      | -  | Reinforce     |
| Ironbridge - Star Aluminium | Voltage constraint seen for an outage on the direct Ironbridge – Star Aluminium 33 kV circuit. | 2027                          | -                                      | -  | Reinforce     |
| Shelton                     | Limited capacity on the Shrewsbury 33 kV meshed network.                                       | 2026                          | -                                      | -  | Reinforce     |
| Bushbury                    | Forecast constraint at Bushbury 132/11 kV for the loss of one of the three transformers.       | -                             | -                                      | -  | Remove        |
| Madeley                     | Madeley 33/11 kV primary has limited capacity for an N-1 outage on one of the transformers.    | -                             | -                                      | -  | Remove        |
| Smethwick                   | Forecast constraint at Smethwick 132/11 kV for the loss of one of the three transformers.      | -                             | -                                      | -  | Remove        |

**Table 4** Summary of investment decisions in South Wales

| Scheme                    | Constraint  | Proposed scheme closure | Best View<br>Flexibility<br>Start Year | DFES<br>Scenarios<br>Flexibility<br>Start Year | DNOA Decision              |
|---------------------------|---|-------------------------|--|--|----------------------------|
| Abergavenny - Crickhowell | Either of the 66 kV circuits from Abergavenny is close to becoming overloaded following an N-1 circuit outage.  | 2027+                   | 2027                                   | 2027+  | Signposting                |
| Newport West              | An N-1 condition for the loss of one of the GTs at Newport West BSP heavily loads the remaining GT.   | 2027+                   | 2027+                                  | 2026 - 2027+                                   | Signposting                |
| Haverfordwest - Brawdy    | An N-1 condition for an outage on the Haverfordwest to Fishguard 33 kV circuit heavily loads the Haverfordwest to Brawdy 33 kV circuit.   | 2027+                   | 2027                                   | 2026 - 2027+                                   | Signposting                |
| Ashgrove                  | An N-1 condition for an outage on T1 at Ashgrove primary heavily loads T2 (which is lower rated).   | 2027+                   | 2026                                   | 2025 - 2027+                                   | Signposting                |
| Cardiff North             | An N-2 condition resulting in both GTs at Cardiff East BSP being out of service leaves the entire BSP's load supplied via the interconnecting 33 kV circuits to Cardiff North BSP.          | 2027+                   | 2026                                   | 2025 - 2027+                                   | Signposting                |
| Llandrindod - Rhayader    | Voltage issue for a fault on the 66 kV circuits from Builth Wells.  | -                       | 2023                                   | 2023   | Flexibility                |
| Aberaeron                 | Capacity at Aberaeron primary is limited by the 11 kV backfeeds.  | -                       | 2023                                   | 2023   | Flexibility                |
| Ravenhill                 | An N-1 condition for an outage on T1 at Ravenhill primary heavily loads T2 (which is lower rated).  | -                       | 2023                                   | 2023   | Flexibility                |
| Milford Haven BSP         | An N-2 condition on the Pembroke-Waterston-Milford Haven and the Pembroke-Golden Gill-Milford Haven 132 kV circuits heavily loads the remaining Pembroke-Golden Hill-Milford Haven circuit. | -                       | 2023                                   | 2023   | Flexibility                |
| Llanfyrnach               | Capacity at Llanfyrnach primary is limited by the 11 kV backfeeds.  | 2026                    | 2023                                   | 2023   | Reinforce with Flexibility |
| Trevaughan                | Additional load cannot be accommodated at Trevaughan primary.   | 2023                    | 2023                                   | 2023   | Reinforce with Flexibility |

**Table 4** Summary of investment decisions in South Wales

| Scheme                 | Constraint  | Proposed<br>scheme<br>closure | Best View<br>Flexibility<br>Start Year | DFES<br>Scenarios<br>Flexibility<br>Start Year | DNOA Decision              |
|------------------------|---|-------------------------------|--|--|----------------------------|
| East Aberthaw          | Limited N-2 restoration capacity for the loss of both GTs at Brynhill BSP.  | 2023                          | 2023                                   | 2023   | Reinforce with Flexibility |
| Mountain Ash           | Mountain Ash GT2 projected to become overloaded for a split which is carried out for an outage on an SGT at Upper Boat GSP.   | 2023                          | 2023                                   | 2023   | Reinforce with Flexibility |
| Pembroke               | Pembroke South - Broadfield 33 kV circuit and connected primary substation drop below the statutory voltage limit for the N-1 of the Golden Hill - St Florence 33 kV circuit.   | 2024                          | -                                      | -  | Reinforce                  |
| Abergavenny BSP        | Abergavenny and Panteg BSPs are run in parallel feeding a 66 kV section of network. The loss of the higher rated GT at Abergavenny leaves the demand on the two remaining GTs. The condition of Abergavenny GT1 is also poor. | 2025                          | -                                      | -  | Reinforce                  |
| Rhos BSP               | An N-2 condition losing both GTs at Carmarthen BSP overloads the GT at Rhos BSP.  | 2024                          | -                                      | -  | Reinforce                  |
| Sully Tee              | N-1 constraint on the section of 132 kV circuit from Aberthaw GSP to the tee to Sully BSP.  | 2024                          | -                                      | -  | Reinforce                  |
| Pantyffynnon           | An N-1 condition for the loss of one of the 33 kV circuits to Pantyffynnon primary heavily loads the remaining circuit.   | 2024                          | -                                      | -  | Reinforce                  |
| Rhos - Newcastle Emlyn | An N-1 condition for the loss of one of the 33 kV circuits to Newcastle Emlyn primary heavily loads the remaining circuit.  | 2024                          | -                                      | -  | Reinforce                  |

| Scheme                              | Constraint  | Proposed scheme closure | Best View<br>Flexibility<br>Start Year | DFES<br>Scenarios<br>Flexibility<br>Start Year | DNOA Decision |
|-------------------------------------|---|-------------------------|--|--|---------------|
| Yeovil - Coker Tee                  | An N-1 outage on the 33 kV circuit from Yeovil BSP to Montacute primary leaves Coker, East Chinnock, Martock T1 and Montacute primaries fed via a single 33 kV circuit. | 2027+                   | 2027+                                  | 2027+  | Signposting   |
| Barnstaple - South Molton           | An N-1 outage on one of the 33 kV circuits feeding Heddon Cross, Aaronsons and South Molton primaries leaves the full demand on the remaining circuit.                  | 2027+                   | 2027+                                  | 2026 - 2027+                                   | Signposting   |
| Bridgwater - Bath Road              | An N-1 outage on one of the 33 kV circuits from Bridgwater BSP to Bath Road primary leaves the full demand on the remaining circuit.                                    | 2027+                   | 2027+                                  | 2025 - 2027+                                   | Signposting   |
| Honiton Heathfield and Offwell Ring | An N-1 condition for the loss of one of the 33/11 kV circuits towards Offwell and Honiton primaries.  | 2027+                   | 2027+                                  | 2027+  | Signposting   |
| Blagdon                             | Under intact running the peak load at Blagdon primary is near to the rating of its transformer.   | 2027+                   | 2027+                                  | 2027+  | Signposting   |
| Hayle BSP                           | Hayle BSP is close to its firm capacity for an N-1 outage on one of its GTs.  | 2027+                   | 2027                                   | 2027+  | Signposting   |
| St Mawgan                           | Capacity at St Mawgan primary is limited by the 11 kV backfeeds.  | 2027+                   | 2027                                   | 2027+  | Signposting   |
| Plymouth/South Hams                 | Multiple complex 132 kV network constraints.  | 2027+                   | 2023                                   | 2023   | Flexibility   |
| Weston Super Mare                   | Weston BSP has limited capacity for an N-1 outage on one of its 132/33 kV transformers.   | -                       | 2023                                   | 2023   | Flexibility   |
| Witheridge                          | Capacity at Witheridge primary is limited by the 11 kV backfeeds.   | -                       | 2023                                   | 2023   | Flexibility   |
| East Yelland                        | East Yelland BSP has limited capacity for an N-1 outage on one of its 132/33 kV transformers.   | -                       | 2023                                   | 2023   | Flexibility   |

| Scheme                                     | Constraint  | Proposed<br>scheme<br>closure | Best View<br>Flexibility<br>Start Year | DFES<br>Scenarios<br>Flexibility<br>Start Year | DNOA Decision |
|--|---|-------------------------------|--|--|---------------|
| Hemyock                                    | Capacity at Hemyock primary is limited by the 11 kV backfeeds.  | -                             | 2023                                   | 2023   | Flexibility   |
| Mullion                                    | Capacity at Mullion primary is limited by the 11 kV backfeeds.  | -                             | 2023                                   | 2023   | Flexibility   |
| Stokenham                                  | Capacity at Stokenham primary is limited by the 11 kV backfeeds.  | 2027+                         | 2023                                   | 2023   | Flexibility   |
| Laneast                                    | Capacity at Laneast primary is limited by the 11 kV backfeeds.  | -                             | 2023                                   | 2023   | Flexibility   |
| Countess Wear                              | Capacity at Countess Wear primary is limited by the 11 kV backfeeds.  | 2027+                         | 2023                                   | 2023   | Flexibility   |
| Probus                                     | Capacity at Probus primary is limited by the 11 kV backfeeds.   | -                             | 2023                                   | 2023   | Flexibility   |
| Morwenstow                                 | Capacity at Morwenstow primary is limited by the 11 kV backfeeds.   | -                             | 2023                                   | 2023   | Flexibility   |
| Chewton Mendip                             | Capacity at Chewton Mendip primary is limited by the 11 kV backfeeds and the transformer rating.  | 2027+                         | 2023                                   | 2023   | Flexibility   |
| Filton Airport and Cribbs<br>Causeway Ring | An N-1 condition for the loss of one of the 33/11 kV circuits towards Cribbs Causeway primary and Filton Airport (a future primary).  | -                             | 2023                                   | 2023   | Flexibility   |
| Newton Abbot - Newton<br>Abbot Main        | An N-1 condition for the loss of one of the 33/11 kV transformers/circuits at Newton Abbot Main primary would overload the remaining transformers/circuits at peak loading. | -                             | 2023                                   | 2023   | Flexibility   |
| Camborne Treswithian                       | Under intact running the peak load at Camborne Treswithian primary is near to the rating of its transformer.  | -                             | 2023                                   | 2023   | Flexibility   |

| Scheme               | Constraint  | Proposed<br>scheme<br>closure | Best View<br>Flexibility<br>Start Year | DFES<br>Scenarios<br>Flexibility<br>Start Year | DNOA Decision              |
|----------------------|---|-------------------------------|--|--|----------------------------|
| Feeder Road BSP      | Feeder Road BSP has limited capacity for an N-2 outage on two of its four GTs.                                    | -                             | 2023                                   | 2023   | Flexibility                |
| Plympton BSP         | Plympton BSP has limited capacity for an N-1 outage on one of its GTs.  | 2024                          | 2023                                   | 2023   | Reinforce with Flexibility |
| Tiverton             | Tiverton BSP has limited capacity for an N-1 outage on one of its 132/33 kV transformers.                         | 2024                          | 2023                                   | 2023   | Reinforce with Flexibility |
| Hayle - Camborne     | The outage of the Rame-Hayle 132 kV circuit overloads the 132 kV circuit between Indian Queens-Fraddon-Camborne.  | 2026                          | 2023                                   | 2023   | Reinforce with Flexibility |
| Exeter City          | Exeter City BSP has limited capacity for an N-1 outage on one of its 132/33 kV transformers.                      | 2024                          | 2023                                   | 2023   | Reinforce with Flexibility |
| Isles of Scilly      | For an outage on the 33 kV submarine cable to the Isles of Scilly the demand is met by the back-up power station. | 2025                          | 2023                                   | 2023   | Reinforce with Flexibility |
| Moretonhampstead     | Capacity at Moretonhampstead primary is limited by the 11 kV backfeeds.   | 2023                          | 2023                                   | 2023   | Reinforce with Flexibility |
| Truro - Truro Treyew | Truro-Truro Treyew Road 4L5 33 kV circuit becomes overloaded for the loss of the Truro 1L5 and 3L5 circuits.      | 2023                          | 2023                                   | 2023   | Reinforce with Flexibility |
| Gunnislake           | Gunnislake 33/11 kV primary has limited capacity for an N-1 outage on one of the transformers.                    | 2024                          | 2023                                   | 2023   | Reinforce with Flexibility |
| Portishead BSP       | Issues with parallel operation of Sandford and Seabank.   | 2024                          | -                                      | -  | Reinforce                  |
| Woodcote - Chard     | An N-1 condition for the loss of one of the 33 kV circuits to Chard primary heavily loads the remaining circuit.  | 2025                          | -                                      | -  | Reinforce                  |

| Scheme                           | Constraint  | Proposed<br>scheme<br>closure | Best View<br>Flexibility<br>Start Year | DFES<br>Scenarios<br>Flexibility<br>Start Year | DNOA Decision |
|----------------------------------|---|-------------------------------|--|--|---------------|
| <b>Lapford and Tinkers Cross</b> | Low volts at Lapford and Tinkers Cross primaries for an N-1 condition.  | 2025                          | -                                      | -  | Reinforce     |
| Fraddon - Newquay<br>Trevamper   | An N-1 condition for the loss of one of the 33 kV circuits to Newquay Trevamper primary heavily loads the remaining circuit. There is also a voltage constraint seen. | 2024                          | -                                      | -  | Reinforce     |
| Tiverton - Dunkeswell            | An N-1 condition for the loss of one of the 33 kV circuits to Dunkeswell primary heavily loads the remaining circuit.   | 2025                          | -                                      | -  | Reinforce     |
| Newton Abbot - Chudleigh         | For an outage on the circuit to Chudleigh Knighton primary T2 the circuit to T1 overloads.  | 2024                          | -                                      | -  | Reinforce     |
| Bristol Airport                  | Busbar faults at Churchill BSP can lead to either overloads or leaving Bristol Airport at single circuit risk.  | 2024                          | -                                      | -  | Reinforce     |
| Western Approach                 | Western Approach 33/11 kV primary has limited capacity for an N-1 outage on one of the transformers.  | -                             | -                                      | -  | Remove        |
| Bridgwater/Street                | N-2 requirement for the Bridgwater/Street group.  | -                             | -                                      | -  | Remove        |
| Taunton GSP                      | Constraint was for N-2 restoration for the loss of any of the SGTs at Taunton GSP or Bridgwater GSP.  | -                             | -                                      | -  | Remove        |
| Roundswell                       | Roundswell 33/11 kV primary has limited capacity for an N-1 outage on one of the transformers.  | -                             | -                                      | -  | Remove        |

### The strategic network planning process

NGED produces a number of publications on the future of electricity across the Midlands, South West and South Wales. The Distribution Future Energy Scenarios (DFES) provides data on the predicted growth in demand and generation across the four licence areas on an annual basis.



#### **Forecasting**

The Distribution Future Energy Scenarios (DFES) identify how customers will use out network in future.



### **Network Impact Assessment**

The Network Development Plan (NDP) uses forecasts to analyse and identify future network constraints.



#### **Optioneering**

The Distribution Network Options Assessment (DNOA) outlines how we plan to invest in our network to solve constraints.

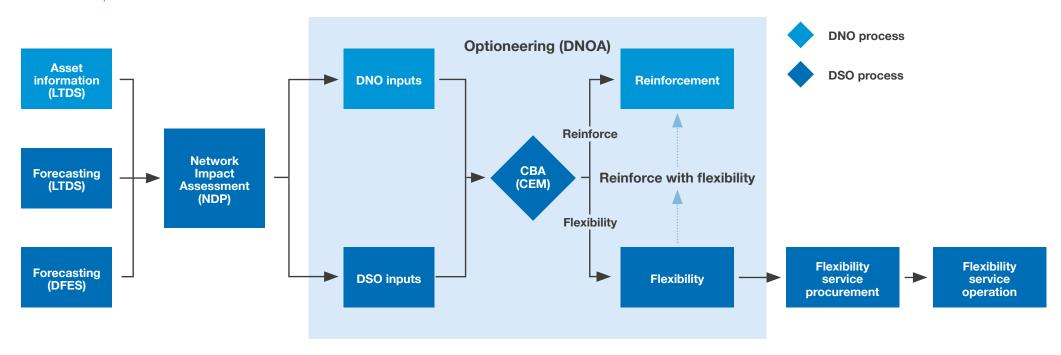
This scenario growth data facilitates the identification of areas on the network where constraints are expected through network impact assessment. This is carried out as part of NGED's Network Development Plan (NDP) published every two years, and as part of routine studies of the distribution network conducted by engineers.

Conventional reinforcement solutions are then developed, taking into consideration NGED's network asset data and the load forecasts from the DFES process to ensure the solution is enduring, efficient and strategic. These conventional reinforcement solutions are then assessed against the use of flexibility as part of the DNOA process.



### The strategic network planning process

NGED's overall DNOA process from forecasting through to procurement is shown in the figure below. This process is carried out every six months to look forward and identify which constraints should have services procured to help mitigate them, as well as looking backwards to ensure they continue to provide value.

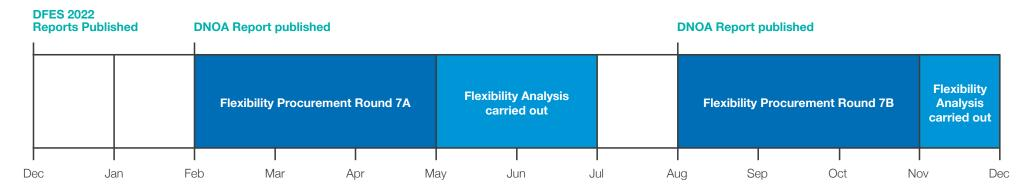


### **DNOA** process timeline

The DNOA outcomes are published twice a year in February and August. This is based on the latest DFES data published each year, with existing schemes being reassessed periodically to ensure the investment pathway remains optimal. Any new constraints identified on the network are also assessed in the DNOA process.

After each procurement cycle NGED checks that sufficient flexibility is available to manage each constraint. This will determine whether procurement will be needed in the next cycle (or if reinforcement should be triggered due to insufficient flexibility availability).

The DNOA process repeats every six months. The processes and reports carried out as part of the strategic network planning process are shown in the timeline below, from forecasting through to the publication of DNOA reports.



### **DFES** overview

Using local planning data, demand pipeline data and local engagement, a range of credible future scenarios are created that predict growth across NGED's four licence areas up to 2050, down to the Electricity Supply Area (ESA) level.

For this DNOA the data used has been taken from the DFES for all four licence areas. The four base DFES scenarios are Consumer Transformation, Leading the Way, Steady Progression and System Transformation.

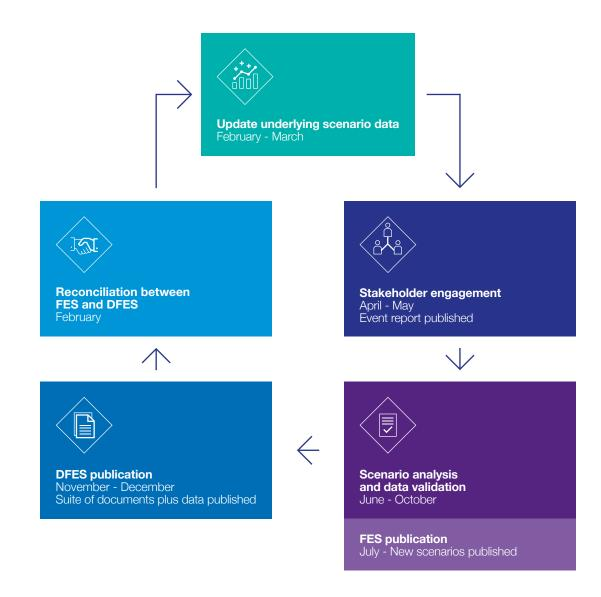
These four base scenarios encompass divergent levels of societal change and speeds of decarbonisation. The forecasting methodology used here is aligned with National Grid ESO's Future Energy Scenarios (FES) and the projections made by other Distribution Network Operators (DNOs).

The DFES report is published once a year, with the scenarios changing to reflect the direction the energy landscape has taken, any legislative changes that have been revealed and expected customer behaviour driving increased growth rates.

Stakeholder engagement is held to get input on the approach and scenarios considered. Finally, the FES and DFES are reconciled to ensure a consistent picture. These steps form a feedback loop that acts as an annual process to continually improve upon the DFES as shown on the right.

A more comprehensive description of the DFES process can be found on the DFES page on the NGED website:





## **Defining a Best View**

By amalgamating the four base scenarios, a fifth scenario is created which represents NGED's expectation of the most likely future growth, called Best View, which is used to inform investment decisions.

To derive the Best View, NGED uses an iterative process. DFES data and previous Best View data is used to support stakeholder and Local Area engagement, which then allows the quality of Local Area Energy Plans to be assessed using criteria derived from Ofgem guidance to gauge their ambition, engagement and deliverability.

The assessment is carried out by NGED's senior regional managers, scoring against the criteria matrix and a Local Area specific DFES scenario is selected.

The DFES scenario is chosen by closely comparing the ambition of the planned volumes across all technology types within the area, and then further ranked on how close this ambition is likely to be to the needs of stakeholders (engagement completed), how accurate the modelling is and the capability of the area to deliver.

A single DFES scenario is currently chosen to approximately represent all technologies, but there is scope in the future for differentiation between expected uptakes of technologies to also be simultaneously assessed. This process enables the scenario volumes to be summated up to a licence area level, checked against NGED strategic views of development and a new Best View can then be delivered.

Before the Best View is finalised, the licence area totals are checked against national ambition to ensure NGED targets are aligned to deliver government policy. Scenario boundaries across the rankings may be moved to more closely align, assuming incentives and policy is directed at achieving national net zero ambitions. Each primary substation also receives a disaggregation of this "Best View" which is used to inform the growth rates required for planning investment across the network.



### **Constraint identification**

The load forecasts created as part of the DFES process are used to carry out network studies in order to identify any current or future constraints on the distribution network across NGED's four licence areas.

Comprehensive electrical analysis is carried out using load flow studies for each possible outage combination. This analysis is carried out for each of the five DFES scenarios for half-hours of peak loading across a number of seasons for both the existing and future network.

This process identifies where intervention is required to maintain compliance with NGED's obligations and keep the network safely operating within its technical limits.

The primary activity for the network impact assessment is the Network Development Plan (NDP), part of Electricity Distribution Licence SLC 25B. This outlines where DNOs expect to develop networks in a 0-10 year window.

More information on NGED's constraint identification process and the custom developed analysis tools used can be found in the latest NDP which can be accessed from the link below:



nationalgrid.co.uk/network-strategy/network-development-plan

Whilst the Network Development Plan process identifies the constraints that may occur, additional constraints can also be identified as a result of large new connection applications, which may not be captured in the current DFES projections.

These are also assessed periodically as part of the DNOA process.



### Flexibility analysis

Once a constraint has been identified (either through the NDP process or during a routine study of an area of the distribution network carried out by one of NGED's engineers) options for managing the constraint are then assessed.

Various traditional reinforcement options are evaluated to find the most cost effective solution. This may not be the cheapest option, as the solution will need to be enduring and strategic (often multiple constraints can be alleviated using a single intervention). The cost for the optimal reinforcement scheme is then taken forward to the CBA.

In accordance with NGED's 'flexibility first' commitment in the RIIO-ED2 Business Plan all load related expenditure is assessed against flexibility. The first step in this process involves identifying constraints which are unsuitable for mitigation using flexibility (such as fault-level constraints). All load related constraints where deferral of expenditure using flexibility is deemed possible are then taken forward to the next stage of flexibility analysis.

In order to carry out a CBA on the use of flexibility against conventional reinforcement, the volume of flexibility required to manage the constraint each year needs to be calculated. This is done using NGED's custom built Flexibility Analysis Tool.

This tool takes a load profile recorded from the network over multiple years and plots it against the network capacity for each season. The network capacity is usually the thermal ratings for each season of the limiting asset under the most onerous outage condition, but for more complex constraints load flow analysis is required to understand how load may be split between multiple assets/sites.

The tool takes load growth coefficients from the DFES process to assess when and by how much the loading on the network is expected to exceed the capability of the assets over the next five years for each scenario.

This is then used by the tool to calculate the volumes of flexibility required to manage the constraint each year and scenario (including any over-procurement deemed necessary to mitigate the risk of the network's needs not being met).

These volumes for each flexibility scheme are then taken forward into the CBA.



### **Common Evaluation Methodology**

To improve transparency in how DNOs reach decisions regarding flexibility procurement and the potential to delay conventional reinforcement, a Common Evaluation Methodology (CEM) CBA tool was created by Baringa Partners. This tool is used to assess the net benefit of flexibility against a baseline of conventional reinforcement for each of the four base scenarios plus Best View over a number of years.

The economic analysis is based on the Time Value of Money whereby delaying reinforcement costs creates a significant economic benefit. For existing flexibility zones, if this benefit is greater than the cost of flexibility required during the deferral period, then flexibility procurement is deemed the optimal solution and could create savings that can be passed on to customers and stakeholders.

The amount of flexibility availability and utilisation projected to be required to manage a given constraint is taken from NGED's Flexibility Analysis Tool and input into the CEM CBA tool.

The cost of flexibility availability and utilisation is then used to calculate the total cost of the flexibility required each year and scenario. The costs associated with the optimal reinforcement solution identified by NGED are fed into the CEM CBA tool to provide a baseline against which flexibility is assessed.

The CEM CBA tool is then used to calculate the ceiling price for flexibility (i.e. the break-even point at which the cost of flexibility is equal to the economic benefit of deferring reinforcement) for each year and DFES scenario.

These ceiling prices are then used to inform the MWh prices for areas where we are procuring additional flexibility. The ratio between the availability and utilisation costs per MWh is set to ensure it remains consistent for each product, without affecting the overall value of flexibility calculated by the CEM CBA tool.

Additional functionality within the tool also allows for consideration of losses and other carbon and societal impacts. This functionality will be utilised further in future DNOA tranches. By cultivating greater transparency in the decision making process and providing robust justifications for the investments made on the network, customers can be assured that their money is being utilised effectively.

Current and future ceiling prices published in the DNOA will help flexibility service providers understand the opportunities available in each area, and inform their investment in flexibility accordingly. This will help encourage a more competitive market for flexibility to develop, resulting in further savings for customers.

More information regarding the CEM CBA tool can be found on the Energy Networks Association's website:





## Reinforcement options

Reinforcement schemes aimed to alleviate constraints on the network can involve replacing a number of different assets, or installing new assets. Most conventional reinforcement will involve some combination of the four options below.



Build new circuits



Upgrade existing circuits



Build a new substation



Upgrade existing substation

Circuit installations and upgrades can involve replacing or installing overhead line conductors and/or underground cables for 11 kV, 33 kV, 66 kV or 132 kV circuits.

Substations considered for reinforcement include primary substations, Bulk Supply Points (BSP) and Grid Supply Points (GSP).

Other options for managing constraints include System Voltage Optimisation (SVO), STATCOMs for reactive power management and other innovative solutions.

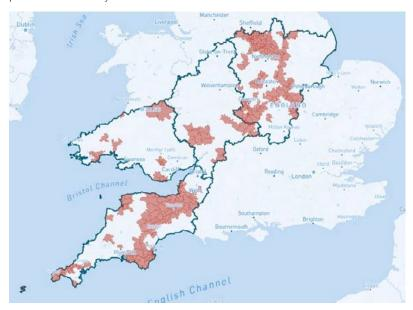
In areas where multiple complex constraints are affecting a number of customers over a long period of time, Active Network Management (ANM) can also be implemented.



### Flexibility services

NGED has always used the flexibility inherent in the distribution network to provide economic and secure supply ahead of undertaking conventional reinforcement. For the past few years this has also included market-provided flexibility.

This flexibility is sought following a six monthly procurement cycle in areas triggering load related reinforcement. These areas are known as Constraint Management Zones (CMZs), the figure below shows these areas as of January 2023. To give providers and operators of flexibility services advanced notification of future needs, signposting information is provided for a five year window for each area on the network with forecasted constraints.



More information on our use of flexibility and any future developments can be found in our Distribution Flexibility Services Procurement Statement:

্ম

nationalgrid.co.uk/distribution-flexibility-services-reporting

The three main flexibility products offered to providers are standardised across the industry:



#### Secure

Used to manage peak demand loading on the network to pre-emptively reduce network loading.



#### **Dynamic**

Developed to support the network in the event of specific outage conditions, namely maintenance work.



#### Restore

Supports power restoration following rare fault conditions.



The customer-facing brand for flexibility services established by WPD in 2017 is known as Flexible Power. The Flexible Power website allows businesses to confirm their eligibility for flexibility products and to begin the procurement process.



This process involves registering to be added to NGED's dynamic purchasing system, responding to a tender, setting up the API comms link required to receive stop/start signals, using the participant portal to declare asset availability and then receiving payments for utilised availability on a monthly basis.



Find out more at: flexiblepower.co.uk

### Interpretation of DNOA outcomes

The ceiling prices for each scheme across NGED's four licence areas are given in the scheme pages on the DNOA page on NGED's website, along with information on the proposed reinforcement schemes. These ceiling prices are given for every scenario and every year up to 2027. Other information pertaining to each zone is also given on these scheme pages. This section outlines how this information should be interpreted.

The decision tree to the right demonstrates the different choices our analysis can lead to. Firstly, the schemes that do not require any intervention are removed from future DNOAs (usually because reinforcement works have been completed).

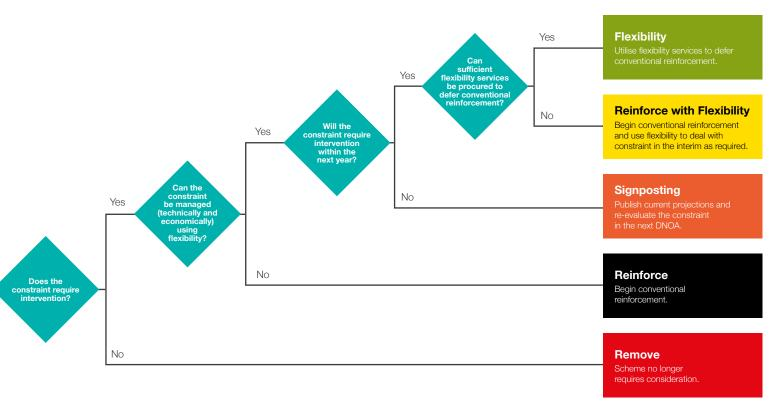
Among the schemes which do require intervention, if the constraint cannot be managed using flexibility then reinforcement is pursued.

If the constraint can be managed using flexibility but no intervention is required within the next year signposting is published.

The schemes which require flexibility services within the next year undergo CBA in order to calculate the ceiling prices for availability and utilisation of flexibility.

If sufficient flexibility cannot be procured to defer conventional reinforcement, reinforcement works will begin in order to be completed before the network need arises.

Flexibility may be used in the interim as required to manage the constraint and provide additional network security before the reinforcement is completed.



### Interpretation of DNOA outcomes



#### **Scheme description**

For each scheme presented in this DNOA the description will outline the constraint on the network that is being addressed, along with an overview of the proposed or ongoing reinforcement works to deal with said constraint.

For reinforcement schemes that are currently underway, the expected completion data will be given.

For reinforcement works that have not begun yet, the time it would take to complete said works is given in the EPRC.



## EPRC: Earliest Possible Reinforcement Completion

This date shows when conventional reinforcement could be completed by if it were to begin immediately. For projects that have already begun, the expected end date is given. There may be some instances where the EPRC can change due to equipment lead times and consenting timescales. As a result, some mobilisation design work may need to be undertaken prior to the scheme being triggered for reinforcement.

If reinforce or reinforce with flexibility are chosen, this will reflect when the reinforcement will be completed in reality. If flexibility or signposting are chosen this date will not reflect the actual reinforcement completion timeline, as deferral will be taking place.

#### Scenario Key:













#### **Ceiling price**

For each scenario the ceiling prices for flexibility are given. The ceiling price per MWh will usually drop year-on-year as the benefit of deferral remains constant but the volumes of flexibility required increases. Reinforcement will be deferred until sufficient flexibility is no longer available to manage the constraint.



#### Estimated flex utilisation required per year table

The estimated flex utilisation required per year for every scenario is given for each scheme in MWh.

This should give an idea of the expected annual flexibility energy requirements across the optimal flexibility duration for each scenario. For more detailed data on this, a link to the Flexible Power website page for each scheme is provided.



#### Constraint management timeline

The constraint management timeline shows what decision has been made for each scheme in each procurement cycle from when the scheme was created up to the upcoming procurement cycle.



#### **Justification for decision**

For each scheme the reasoning behind the DNOA decision is explained. For schemes where flexibility is an option the decision to defer will be driven by sufficient flexibility being procured to manage the constraint.

For reinforce schemes, the reason why flexibility is not viable will be given. Likewise, for remove schemes, the reason why the constraint no longer needs intervention will be provided (e.g. reinforcement works have been completed).



#### Other information

Also provided is the season (or seasons) the constraint being addressed is expected to arise (and therefore the season in which flexibility services are required) and the flexibility product expected to be utilised (secure or dynamic).

For signposting schemes the flexibility product may change closer to procurement to ensure the network's requirements are met. Alongside the secure and dynamic products, the restore product will also be used.

### **Future developments**

#### Secondary flexibility

At present NGED only utilises flexibility procurement to manage constraints on the primary and sub-transmission networks with our existing products. Moving into the RIIO-ED2 price control period and beyond we also plan to deploy significant flexibility on the secondary network.

These low voltage flexibility schemes will be utilised to defer conventional reinforcement on the secondary network, including upgrading and installing pole mounted and ground mounted distribution transformers.

Our approach to determining the ceiling prices for secondary flexibility zones will (similarly to existing products used on higher voltage networks) be based on the volumes of flexibility required to manage the constraint and the unit costs associated with the optimal conventional reinforcement solution.

By expanding our opportunities for engaging in flexibility markets to the secondary network the number of customers able to participate and benefit will rise significantly. This will help further incentivise the uptake of LCTs and other green technologies as we push towards net zero.

#### Ceiling prices

Moving forward into future iterations of the DNOA we will continue to refine our approach to calculating and using ceiling prices. This will include periodically reassessing the minimum and maximum ceiling prices used, in order to meet the needs of the evolving flexibility markets. We will also work alongside other DNOs as part of the ENA's WS1A group to develop the CEM CBA tool to ensure its functionality regarding the calculation of ceiling prices is fit for purpose.

### Expanding opportunities

To ensure the maximum value possible is achieved for the network from flexibility markets, we will work to improve our internal processes for calculating flexibility requirements.

This will allow us to use flexibility to manage more complex constraints, including voltage issues and generation driven constraints. This will further expand opportunities for a range of potential flexibility service providers.



Stakeholder engagement

We want to hear your views on the DNOA process and our report format as feedback from stakeholders will be valuable in shaping future publications.

In order to do this we aim to collect feedback after every publication and use this to improve the DNOA process and ensure the data we publish is relevant and valuable. A number of questions on the DNOA process can be found on NGED's website:



nationalgrid.co.uk/network-strategy/distribution-future-energy-scenarios/distribution-network-options-assessment

### We are keen to get your feedback

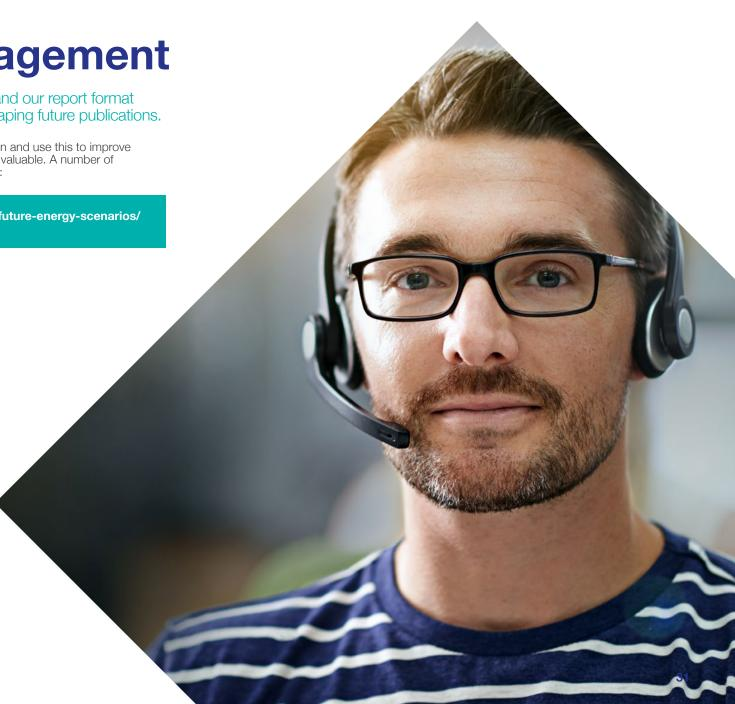
It is important that we get a broad range of stakeholders' opinions and we are keen to get your feedback.

Responses should be returned to:

Forecasting and Capacity Team National Grid Electricity Distribution Feeder Road Bristol BS2 0TB

Or emailed to:

nged.networkstrategy@nationalgrid.co.uk



National Grid Electricity Distribution plc. Avonbank Feeder Road Bristol BS2 0TB